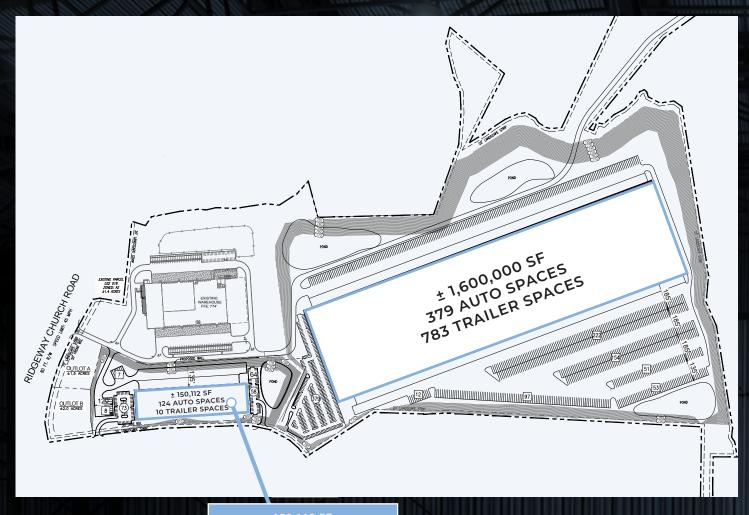


SITE PLAN #1 150,000 & 1,600,000 SF Available

SITE PLAN #2 150,000 | 550,000 | 850,000 SF Available

Site Plan 1

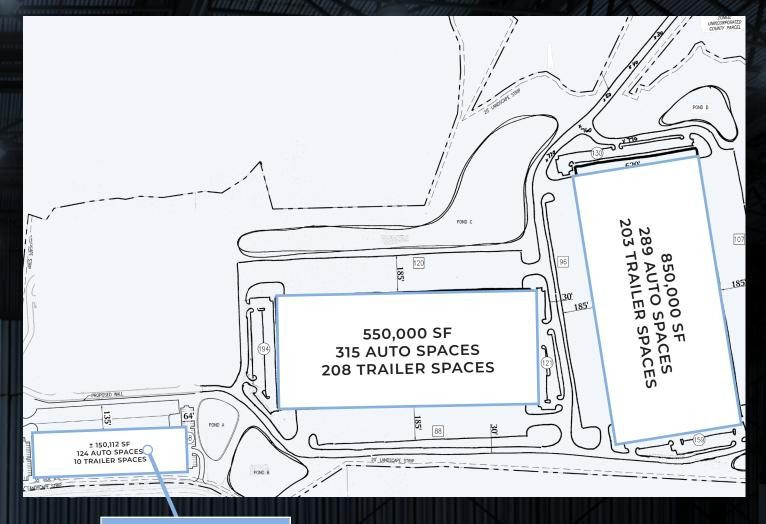


150,112 \$

Delivered Q3 202

Clear height: 32'
Office SF: 2,131 SF
Column spacing: 53' x 47'
124 auto parking spaces
10 trailer parking spaces
34 docks / 2 drive-ins

Site Plan 2



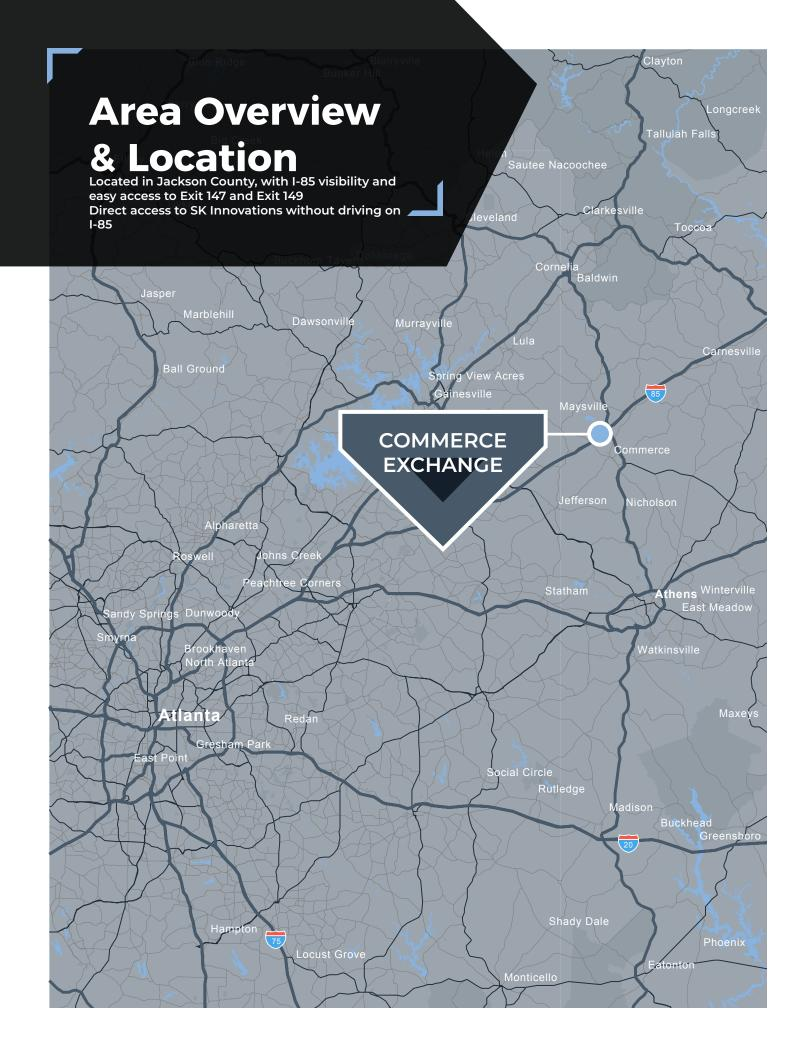
150,112 SF

Delivered O3 20

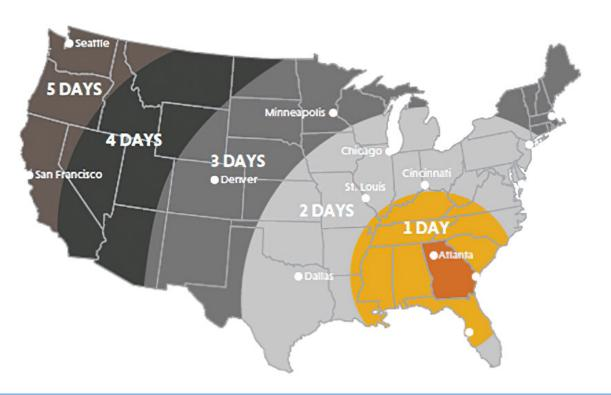
Clear height: 32'
Office SF: 2,131 SF
Column spacing: 53' x 47'
124 auto parking spaces
10 trailer parking spaces
34 docks / 2 drive-ins

COMMERCE EXCHANGE

Commerce, GA



TRUCK TRANSIT TIMES FROM GEORGIA



Access



miles to
1-285

miles to
Atlanta Airport

Demographics

36,930
people within

people within O miles for 2020

776K

\$64,256

people within 10 miles for 2020

population within a

31%

of homes are owned by residents

80%

of U.S. market with a two day drive



Contact Us

Stephen Bridges, SIOR +1 404 909 1560 Stephen@onpacepartners.com Brad Pope, SIOR, CCIM +1 404 784 7673 brad.pope@jll.com



Although information has been obtained from sources deemed reliable, neither Owner nor JLL makes any guarantees, warranties or representations, express or implied, as to the completeness or accuracy as to the information contained herein. Any projections, opinions, assumptions or estimates used are for example only. There may be differences between projected and actual results, and those differences may be material. The Property may be withdrawn without notice. Neither Owner nor JLL accepts any liability for any loss or damage suffered by any party resulting from reliance on this information. If the recipient of this information has signed a confidentiality agreement regarding this matter, this information is subject to the terms of that agreement. ©2024 Jones Lang LaSalle IP. Inc. All rights reserved.